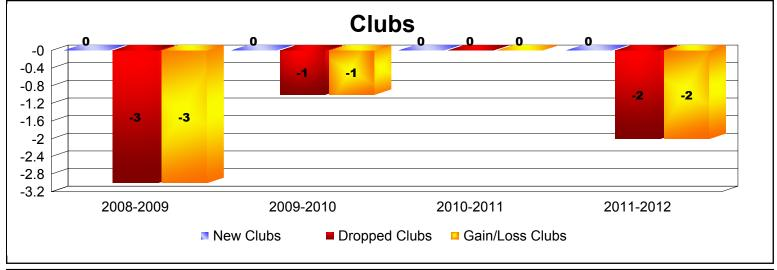
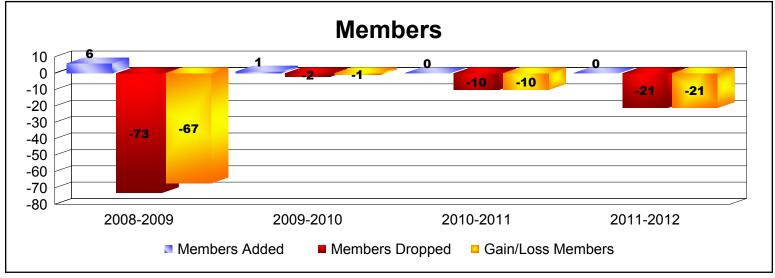

Disbanded Districts

As of June 2012 Cumulative

| Year      | New<br>Clubs | Dropped<br>Clubs | Gain/<br>Loss<br>Clubs | New<br>Members | Charter<br>Members | Reinstate<br>Members | Transfer<br>Members | Total<br>Member<br>Added | Total<br>Members<br>Dropped | Gain/<br>Loss<br>Members |
|-----------|--------------|------------------|------------------------|----------------|--------------------|----------------------|---------------------|--------------------------|-----------------------------|--------------------------|
| 2008-2009 | 0            | -3               | -3                     | 6              | 0                  | 0                    | 0                   | 6                        | -73                         | -67                      |
| 2009-2010 | 0            | -1               | -1                     | 1              | 0                  | 0                    | 0                   | 1                        | -2                          | -1                       |
| 2010-2011 | 0            | 0                | 0                      | 0              | 0                  | 0                    | 0                   | 0                        | -10                         | -10                      |
| 2011-2012 | 0            | -2               | -2                     | 0              | 0                  | 0                    | 0                   | 0                        | -21                         | -21                      |
| Average   | 0            | -2               | -2                     | 2              | 0                  | 0                    | 0                   | 2                        | -27                         | -25                      |









MBR0065 Page 1 of 1 9/12/2013 11:19:51AM